











Memory capacity of 2GB of trend data storage: up to 50 screen shots, 300 captured transients/inrush and 10,000 alarm events



(upon registering)

ebrosen & ceruique transfents, events & emoleces simultaneously!





Four voltage and four current inputs

► SPECIFICATIONS

MODEL	8335	
ELECTRICAL		
Sampling Frequency	256 samples/cycle	
Data Storage	2GB SD Card for trend recording; Additional separate 12.5MB partitioned for snapshots, transients, Inrush & alarms	
Voltage (TRMS)	Phase-to-Phase: 2000V Phase-to-Neutral: 1000V Voltage Ratio: up to 500kV	
Current (TRMS)	MN Clamp: 0 to 6A/120A or 0 to 240A SR Clamp: 0 to 1200A MR Clamp: 0 to 1000Aac, 0 to 1400Abc MiniFlex®: 10 to 1000A AmpFlex®: 10 to 6500A ⁽¹⁾ Current Ratio: 10mA to 50kA	
Frequency (Hz)	40 to 69Hz	
Other Measurements	kW, kVAR, kVA, PF, DPF, kWh, kVARh, kVAh, K-Factor, Flicker	
Harmonics	1st to 50th, Direction, Sequence	
Power Source	9.6V NiMH rechargeable battery pack (included) External AC supply: 110/230VAC ±10% (50/60Hz)	
Battery Life	≥8 hours with display on; ≤35 hours with display off (record mode)	
MECHANICAL		
Communication Port	Optically isolated USB	
Display	1/4 VGA (320 x 240) color LCD display with adjustable brightness & contrast	
Dimensions	9.8 x 7.8 x 2.6" (250 x 200 x 67mm)	
Weight	4.3 lbs (1.95kg)	
Safety Rating	EN 61010, 600V CAT IV ⁽²⁾ , 1000V CAT III, Pollution Degree 2	
	4 (2)14# 1 W OB400 A FI ® 1	

⁽¹⁾ Crest factor at 6500 = 1

► PRODUCT INCLUDES

8335 Kit

Five 10 ft black voltage leads, five black alligator clips, twelve color-coded rings, USB cable, NiMH battery, 110/240V power adapter with US power cord, DataView® software, large classic tool bag, soft carrying pouch and user manual. (See page 25 for optional current probes)





- Measurement of TRMS voltages up to 1000Vrms AC/DC for two-, three-, four- or five-wire systems
- Measurement of TRMS currents up to 6500Arms (sensor dependent)
- · Color-coded input ID markers included
- Direct measurement of neutral current & voltage
- Frequency measurement (40 to 69Hz systems)
- · Record and display trend data as fast as once per second for one month for up to 25 variables
- Transient detection on all V and I inputs (up to 210)
- Selectable PT and CT ratios
- Inrush current measurement
- Calculation of Crest Factors for V and A
- Calculation of the K-Factor for transformers
- Calculation of short-term flicker
- Calculation of the Three-Phase voltage unbalance
- Harmonic measurements (referenced to the fundamental or RMS value) for voltage, current or power, up to 50th
- Displays of harmonic sequencing and direction and calculation of overall harmonics
- Real-time display of Phasor diagrams including values and phase angles
- Monitors the average value of any parameter, calculated for a period from 1 sec to 2 hrs
- Measurement of active, reactive and apparent power per phase and their respective sum total
- Calculation of power factor, displacement power factor and tangent factor
- Recording, time stamping and characterization of disturbance (swells, sags and interruptions, exceedence of power and harmonic thresholds)
- 2GB internal Trend Recording memory; Alarm, Photo and Transient Inrush memories are separate
- Measurement of energy VAh, VARh & Wh
- The Max and Min RMS measurements are calculated every half-period
- Includes FREE DataView® software for data storage, real-time display, analysis and report generation
- 65µs/sample trend recording



⁽²⁾ When used with SR193 or AmpFlex® probes. 600V CAT III with MN193 or MR193 probes.

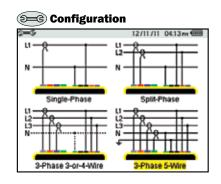
PowerPad® Model 8335


Large Color Functional Displays

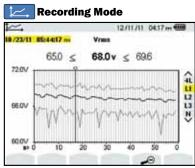
Take a look at Model 8335's key features and functionality

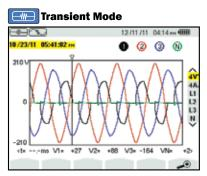




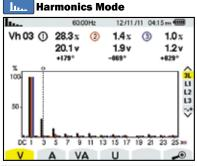












CATALOG NO.	DESCRIPTION
2136.20	PowerPad® Model 8335 (no probes)
2136.21	PowerPad® Model 8335 w/4 MN93-BK (200A)
2136.22	PowerPad® Model 8335 w/4 SR193-BK (1200A)
2136.23	PowerPad® Model 8335 w/4 24" AmpFlex®193-24-BK (6500A)
2136.24	PowerPad® Model 8335 w/4 36" AmpFlex® 193-36-BK (6500A)
2136.25	PowerPad® Model 8335 w/4 MR193-BK (1000Aac/1400Adc)
2136.26	PowerPad® Model 8335 w/4 MN193-BK (5A/100A)
2136.27	PowerPad® Model 8335 w/4 MA193-10-BK (1000A)
2136.28	PowerPad® Model 8335 w/3 193-24-BK & 1 MN193-BK
2133.73	Extra Large Classic Tool Bag
2140.15	Replacement – Soft Carrying Pouch
2140.17	5A Adapter Box (special order only)
2140.19	Replacement – Battery 9.6V NiMH
2140.28	AC Current Probe Model MR193-BK (1000Aac/1400Abc)
2140.32	AC Current Probe Model MN93-BK (200A)
2140.33	AC Current Probe Model SR193-BK (1200A)
2140.34	AmpFlex® Sensor 24" Model 193-24-BK (6500A)
2140.35	AmpFlex® Sensor 36" Model 193-36-BK (6500A)
2140.36	AC Current Probe Model MN193-BK (5A/100A)
2140.43	Replacement – Set of 5, 10 ft (3m) black leads w/5 black alligator clips
2140.44	Lead, 1 10 ft (3m) black lead w/black alligator clip
2140.45	Replacement – Set of 12, Color-coded Input ID Markers
2140.46	Replacement – 5 ft USB Cable
2140.48	One MiniFlex® Sensor 10" Model MA193-10-BK (1000A)

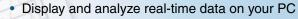
Data View ®

Transient Report

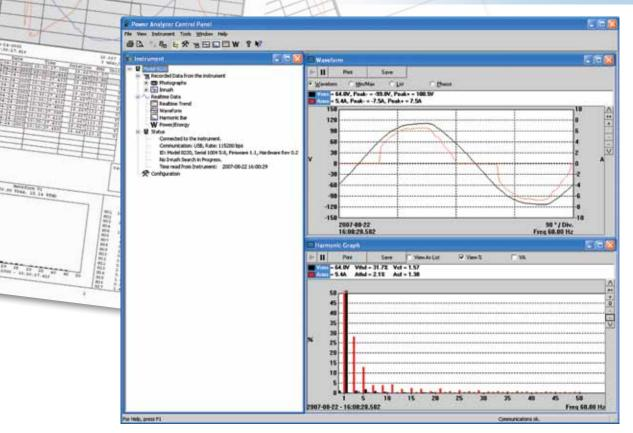
Data Analysis and Reporting Software for Power Quality Meters



Configure all functions of the PowerPad



- Configure all PowerPad® functions and parameters from your PC
- Customize views, templates and reports to your exact needs
- Create and store a complete library of configurations that can be uploaded to the PowerPad® as needed
- Zoom in and out and pan through sections of the graph to analyze the data
- Download, display and analyze recorded data
- Display waveforms, trend graphs, harmonic spectrums, text summaries, transients, event logs and stored alarms
- Print reports using standard or custom templates you design
- Free updates are available on our website www.aemc.com



DataView® software provides a convenient way to configure and display power quality measurements from your computer. Through the use of clear and easy-to-use tabbed dialog boxes, all PowerPad® functions can be configured and tests can be initiated. Results can be displayed in real-time and stored in your PC. Reports may be printed along with the operator's comments and analysis.

