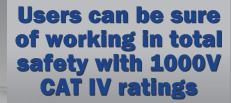
# General Purpose & Power Clamp-On Meters

400 & 600 Series



- ► 1000V CAT IV Rated
- ► UL 94 IV flame retardant self-extinguishing
- ► IP54 Rated
- ► 10,000 count blue electroluminescent backlit display
- Measures up to 1000Vac (1400V peak); (1000Vbc and AC+DC with resolution to 10mV model dependent)
- ► Measures up to 2000Aac and 3000Abc (model dependent)
- Measures single- and three-phase power (real, reactive and apparent) up to 3MW with resolution to 1W (model dependent)
- Auto selects AC or DC measurement
- ► True InRush® current measurement with 1mS capture
- Measures harmonics up to the 25th (Models 407 & 607)
- ► Records up to 1000 measurements (Models 407 & 607)
  - Leads are constructed with a flexible silicone material

Our products are backed by over 130 years of experience in test and measurement equipment, and encompass the latest international standards for quality and safety.

10

**2** Technical Hotline: (800) 343-1391

CE 🗆

🥱 www.aemc.com



## Models 401, 403, 601 & 603



### The TRMS Clamp-On Meter Models 400 & 600 Series

provide a new standard for safety and measurement capability not available in any other clamp meter sold today. Safety rated at 1000V CAT IV, they are safe to operate in all electrical environments. They are rugged enough for the most demanding work environments and will withstand both dust and water spray with their IP54 rating.

They are ergonomically designed and easily used by one hand, including function

selection and button pushing even with a glove on. In addition to the standard measurement of volts, amps, frequency, resistance, diode checking and continuity,

the Models 401, 403, 601 & 603 offer several unequaled functions.

#### True InRush®

Unlike other instruments which only measure the InRush when the installation is first powered up, the Models 401, 403, 601 & 603 measure all types of InRush, even those due to load increases on an installation which is already up and running. This is an exclusive AEMC° feature. Both peak and RMS InRush values are captured at a 1ms sample rate and 100ms duration windows.

#### Adapter Function (Models 403 & 603)

Provides the ability to directly display measurements from any device that has a millivolt output in either AC or DC.

#### **Delta Relative Function (Models 403 & 603)**

Allows a base measurement to be set as the reference with all future measurements displayed as a + or – deviation from that value.

### **Other Functions Include**

Temperature measurement using a K-type thermocouple, Min/Max monitoring of measurement from any function position and a Hold function

to retain the last reading. A truly unique meter focused on user safety, as well as measurement performance.

### **FEATURES**

- ▶ 1000V CAT IV Rated
- UL 94 VI flame retardant selfextinguishing
- ► IP54 Rated
- ➤ 10,000 count blue electroluminescent backlit display
- Measures up to 1000Vac (1400V peak), 1000Vpc and AC+DC with resolution to 10mV
- ► Measures up to 2000Aac and 3000Abc (model dependent)
- Measures frequency to 20kHz with 0.1Hz resolution
- Auto selects AC or DC measurement voltage
- ➤ True InRush® current measurement with 1mS capture
- ➤ Jaw opening up to 1.89" (400 series) and up to 2.36" (600 series)
- Leads are constructed with a flexible silicone material













Includes set of color-coded silicone insulated test leads, test probes and alligator clips, K-thermocouple with 4mm integrated adapter, soft carrying case, four 1.5V AA batteries and user manual

ORDERING INFORMATION	CATALOG NO.
Clamp-On Meter Model 401 (TRMS, 1000Vac/DC, 1000AAC, Ohms, Continuity, Temperature)	Cat. #2139.20
Clamp-On Meter Model 403 (TRMS, 1000Vac/DC, 1000AAc/1500ADC, Ohms, Continuity, Temperature)	Cat. #2139.21
Clamp-On Meter Model 601 (TRMS, 1000Vac/DC, 2000AAC, Ohms, Continuity, Temperature)	Cat. #2139.30
Clamp-On Meter Model 603 (TRMS, 1000Vac/dd, 2000Aac/3000Add, Ohms, Continuity, Temperature)	Cat. #2139.31

## **SPECIFICATIONS**

MODELS	401	403	601	603	
ELECTRICAL					
Measurement Method	TRMS (AC)	TRMS AC/DC	TRMS (AC)	TRMS AC/DC	
Autorange	Yes Yes		Yes	Yes	
Automatic AC/DC Detection	_	Yes	_	Yes	
A AC	0.15 to 1000A (1500A peak) 0.15 to 2000A (3000A peak)				
A DC	_	0.15 to 1500A	-	0.15 to 3000A	
Best Accuracy		1% of Readi	ing + 3 cts		
V AC		0.15 to 1000V	(1400V peak)		
V DC		0.15 to	1400V		
Hz	Current: 5.0 to 2000Hz				
	Voltage: 5.0 to 20.00kHz				
0hm	0.1Ω to 99.99kΩ				
Open Circuit Voltage	≤ 8V				
Measurement Current	 ≤ 680μA				
Audible Continuity	Yes				
Continuity Threshold	Adjustable from 1 to $999\Omega$				
Diode Test (semiconductor junction)	Yes				
Temperature (K-type)	-76 to +1832°F (-60 to +1000°C)				
True InRush® (overcurrent measurement)		Ye	S		
Motor InRush		Ye	S		
Load Change	Yes				
Hold		Ye	S		
Min / Max		Ye	S		
RELative ∆X / Differential ∆X/X (%)	_	Yes / Yes	_	Yes / Yes	
MECHANICAL					
Jaw Opening	1.89" (	(48mm)	2.36" (60mm)		
Display Resolution		10,00	0 cts		
Display Backlighting		Backlit	LCD		
Measurements Displayed	x1				
Auto Power Off	Yes				
Electrical Safety as per IEC 61010	1000V CAT IV				
Power Supply		Four 1.			
Dimensions & Weight	10.70 x 3.62 x 1.61" (272 x 92 x 41mm) / 600g 11.65 x 4.37 x 1.61" (296 x 111 x 41mm) / 640g				

### **CONSTRUCTION**



## Designed for the high-power LV market

## Models 405, 407, 605 & 607



The TRMS Clamp-On Meter Models 400 & 600 Series provide a new standard for safety and measurement capability not available in any other clamp meter sold today. Safety rated at 1000V CAT IV, they are safe to operate in all electrical environments. They are rugged enough for the most demanding work environments and will withstand both dust and water spray with their IP54 rating. They are ergonomically designed

and easily used by one hand, including function selection and button pushing even with a glove on. In addition to the standard measurement of volts, amps, frequency, resistance, diode checking and continuity, the Models 405, 407, 605 & 607 offer several unequaled functions.

#### True InRush®

Unlike other instruments which only measure the InRush when the installation is first powered up, the Models 405, 407, 605 & 607 measure all types of InRush, even those due to load increases on an installation which is already up and running. This is an exclusive AEMC° feature. Both peak and RMS InRush values are captured at a 1ms sample rate and 100ms duration windows.

Power measurements are available for Watts, VARs and VA, including Min and Max tracking. The Models 405, 407, 605 & 607 also have the unique capability to display single- and three-phase power measurements. Total Harmonic Distortion both total and referenced to the fundamental are also available taking in harmonic frequencies to the 25<sup>n</sup> order.

Harmonic analysis on individual harmonics is available up to the 25<sup>th</sup> harmonic of either 50 or 60Hz fundamental and up to the 7<sup>th</sup> harmonic on a 400Hz fundamental.

Data logging is a standard feature in the Models 407 & 607. Up to 1000 measurements can be stored from any of the function positions. Max, Min and present values are stored each time. Storage rate is programmable from 1 per second to 1 every 600 seconds. Communication to the PC is wireless via *Bluetooth*. Graphing and analysis of the data is accomplished by a comprehensive software package called DataView.

Other functions include Power Factor, Min/Max monitoring of measurement from any function position and Peak +/- display is available. A Hold function is provided to retain the last reading on any of the functions. A truly unique meter focused on user safety, as well as measurement performance.

### **FEATURES**

- ▶ 1000V CAT IV Rated
- ► UL 94 VI flame retardant self-extinguishing
- ► IP54 Rated
- ▶ 10,000 count blue electroluminescent backlit display
- Measures up to 1000VAC (1400V peak), 1000VDC and AC+DC with resolution to 10mV
- ► Measures up to 2000Aac and 3000Abc (Models 605 & 607)
- Measures single- and three-phase power (real, reactive and apparent) up to 3MW with resolution to 1W
- Measures frequency up to 20kHz with 0.1Hz resolution
- ▶ Auto selects AC or DC measurement
- ► True InRush® current measurement with 1mS capture
- ► Measures harmonics up to the 25th (Models 407 & 607)
- ► Records up to 1000 measurements (Models 407 & 607)
- ► Bluetooth communication (Models 407 & 607)
- ► Includes FREE DataView<sup>®</sup> software for download and report generation (Models 407 & 607)
- ▶ Jaw opening up to 1.89" (400 series) and up to 2.36" (600 series)
- ► Leads are constructed with a flexible silicone material















Includes set of two color-coded silicone insulated test leads, test probes and alligator clips, hard carrying case, four 1.5V AA batteries and safety information sheet. DataView\* software and \*Bluetooth adapter are included with Models 407 & 607 only



## **SPECIFICATIONS**

MODELS	405	407	605	607		
ELECTRICAL						
Measurement Method	TRMS (AC)	TRMS AC/AC+DC/DC	TRMS AC/AC+DC/DC	TRMS AC/AC+DC/DC		
Autorange	Yes	Yes	Yes	Yes		
Automatic AC/DC Detection	_	Yes	Yes	Yes		
A AC	0.15 to 1000A (1500A peak)		0.15 to 2000A (3000A peak)			
A DC	0.15 to	1500A	0.15 to 3	8000A		
A AC+DC	0.15 to 1000A	(1500A peak)	0.15 to 2000A (	3000A peak)		
Best Accuracy	1% of Reading + 3 cts					
V AC	0.15 to 1000V (1400V peak)					
V DC	0.15 to 1400V					
V AC+DC		0.15 to 1000V	(1400V peak)			
Best Accuracy		1% of Reac	ling + 3 cts			
Hz	Current: 5.0	Current: 5.0 to 2000Hz				
	Voltage: 5.0 t	to 20.00kHz	Voltage: 5.0 to 20.00kHz			
Ohm		0.1Ω to	99.99kΩ			
Open Circuit Voltage		≤	8V			
Measurement Current		≤ 68	30µА			
Audible Continuity		Ye	es			
Continuity Threshold	Adjustable from 1 to $999\Omega$	40Ω	Adjustable from 1 to $999\Omega$	$40\Omega$		
Diode Test (semiconductor junction)	Yes	_	Yes	_		
Single-phase and Total Three-phase Power Values	'					
Active Power	1W to 10	000kW	1W to 20	00kW		
Reactive Power	1var to 10	000kvar	1 var to 2000kvar 1 VA to 2000kVA			
Apparent Power	1VA to 10	000kVA				
FP / DPF	Yes / No	Yes / Yes	Yes / No	Yes / Yes		
Harmonic Analysis	Yes	Yes	Yes	Yes		
THDf / THDr	Yes / Yes	Yes / Yes	Yes / Yes	Yes / Yes		
Frequency Analysis	_	25 <sup>th</sup> order	_	25 <sup>th</sup> order		
Phase Rotation (2-wire method)	Yes –		Yes	_		
True InRush® (overcurrent measurement)		Y	es			
Motor InRush			es			
Load Change			es			
Hold			es			
Min / Max			es			
Peak+ / Peak-			es			
RELative $\Delta X$ / Differential $\Delta X/X$ (%)	_	Yes / Yes	_	Yes / Yes		
MECHANICAL						
Jaw Opening	1.89" (4	18mm)	2.36" (6	Omm)		
Display Resolution			00 cts	- /		
Display Backlighting		-,	it LCD			
Number of Values Displayed	1	3	1	3		
Auto Power Off			es	<u> </u>		
Data Recording	_	Yes	_	Yes		
Communication Interface	_	Bluetooth communication	_	Bluetooth communication		
Electrical Safety as per IEC 61010			CAT IV			
Power Supply						
Dimensions & Weight	Four 1.5V AA  10.70 x 3.62 x 1.61" (272 x 92 x 41mm) / 600g  11.65 x 4.37 x 1.61" (296 x 111 x 41mm) / 640g					

ORDERING INFORMATION	CATALOG NO.
Clamp-On Meter Model 405 (TRMS, 1000Vac/dd, 1000Aac/1500Add, Ohms, Continuity, Power, THD)	Cat. #2139.50
Power Clamp-On Meter Model 407 (TRMS, 1000VAc/DC, 1000AAC/1500ADC, Ohms, Continuity, Energy, Harmonics, Power, THD, Recording)	Cat. #2139.51
Clamp-On Meter Model 605 (TRMS, 1000VAc/DC, 2000AAC/3000ADC, Ohms, Continuity, Power, THD)	Cat. #2139.60
Power Clamp-On Meter Model 607 (TRMS, 1000Vac/bc, 2000Aac/3000Abc, Ohms, Continuity, Energy, Harmonics, Power, THD, Recording)	Cat. #2139.61

## **Data**View®

### **Data Analysis and Reporting Software**

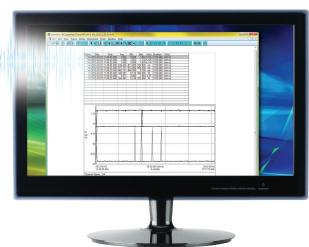
### **FEATURES**

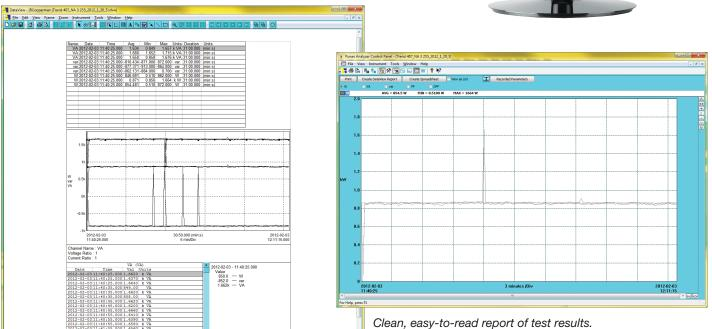
- Download and store recorded data
- ▶ Wireless Bluetooth communication
- Print reports using the included default templates or custom templates that you design











DataView® software report.

## **SELECTION CHART**

MODELS	401	403	405	407	601	603	605	607
Display Resolution	10,000cts							
Measurements Displayed	x1	x1	x1	х3	x1	x1	x1	х3
Display Backlighting	Yes							
Measurement Method	TRMS							
Automatic AC/DC Detection	Yes							
A AC	Yes							
DC	_	Yes	Yes	Yes	_	Yes	Yes	Yes
AC+DC	_	_	Yes	Yes	_	-	Yes	Yes
V AC	Yes							
DC	Yes							
AC+DC	_	_	Yes	Yes	-	-	Yes	Yes
Hz	Yes							
Resistance/ Audible Continuity	Yes							
Temperature (°C / °F)	Yes	Yes	_	-	Yes	Yes	_	_
Adapter Function	-	Yes	_	-	_	Yes	_	_
2-wire Phase Rotation	_	_	Yes	_	_	_	Yes	_
W, Var, VA, PF	-	-	Yes	Yes	_	_	Yes	Yes
DPF	_	_	_	Yes	-	-	_	Yes
THDf / THDr	-	-	Yes	Yes	-	-	Yes	Yes
Harmonics (0 to 25)	_	_	_	Yes	_	_	_	Yes
MIN / MAX	Yes							
Peak+ / Peak-	-	-	Yes	Yes	-	_	Yes	Yes
True InRush®	Yes							
Δ <b>REL</b>	_	Yes	Yes	-	-	Yes	Yes	_
Recording	-	-	-	Yes	-	-	-	Yes
PC software (included) <i>Bluetooth</i>	_	_	-	Yes	_	_	-	Yes





#### **United States & Canada**

Chauvin Arnoux®, Inc. d.b.a. AEMC® Instruments

15 Faraday Drive Dover, NH 03820 USA Tel (603) 749-6434 Fax (603) 742-2346

### **Customer Support**

Place orders, obtain prices and delivery options (800) 343-1391

customerservice@aemc.com

Sales & Marketing Department sales@aemc.com marketing@aemc.com

### **United States & Canada (continued)**

Repair & Calibration Service repair@aemc.com

Technical & Product
Application Support
(800) 343-1391
techsupport@aemc.com

### South America, Central America, Mexico & the Caribbean

Chauvin Arnoux®, Inc. d.b.a. AEMC® Instruments

15 Faraday Drive Dover, NH 03820 USA export@aemc.com

### **Australia & New Zealand**

Chauvin Arnoux®, Inc. d.b.a. AEMC® Instruments

15 Faraday Drive
Dover, NH 03820 USA
export@aemc.com

## All other countries Chauvin Arnoux®

12-16 Rue Sarah Bernhardt 92600 Asnières-Sur-Seine, FR Tel +1 33 1 44 85 45 85 Fax +1 33 1 46 27 73 89 info@chauvin-arnoux.com www.chauvin-arnoux.com



## THE SMART CHOICE

FOR ELECTRICAL TEST & MEASUREMENT INSTRUMENTS

To learn more, visit www.aemc.com

Call the AEMC® Instruments Technical Assistance Hotline for immediate consultation with an applications engineer: (800) 343-1391